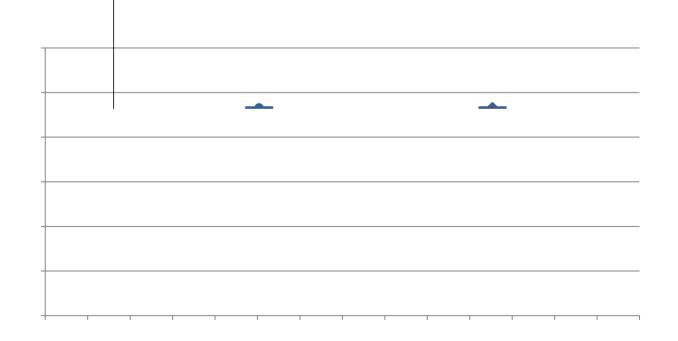
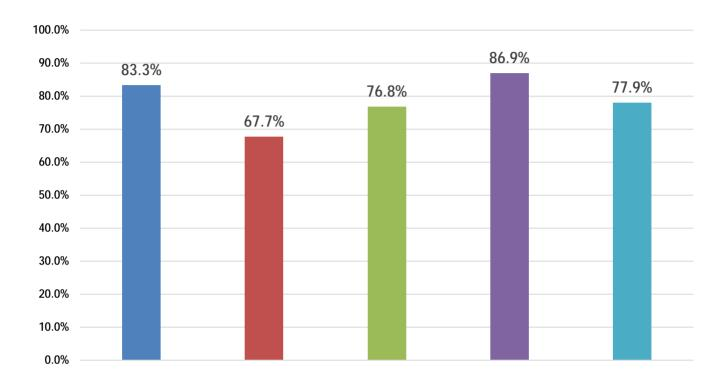
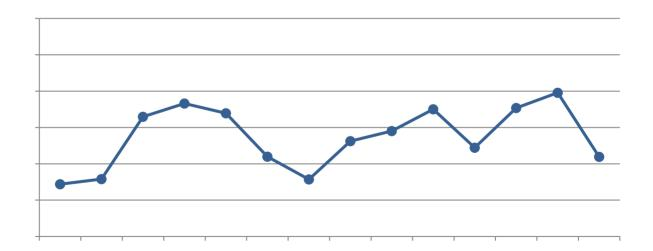
Fall Term Cohort	Enr	olled Fall	Returned Spring	% of Fall that Returned Spring	Returned Fall	% of Fall that Returned Next Fall
				,		





				Returned	% of Fall that
Fall Term			% of Fall that	and/or	Returned Next
Cohort	Enrolled Fall	Returned Spring	Returned Spring	Graduated Fall	Fall



-	•	

Fall Term Cohort	Enrolled Fall	Returned Spring	% of Fall that Returned Spring	Returned and/or Graduated Fall	% of Fall that Returned Next Fall

ALL New Transfers

Fall-to-

